

CORNER TAPELIGHT EXTRUSIONS




TABLE OF CONTENTS

Click the Image of the Extrusion You Wish to View

CR-SM-003	page 2	CR-SM-008	page 2	CR-SM-015 page 3
CR-SM-032	page 3	CR-SM-034	page 4	CR-SM-035 page 4
CR-SM-036	page 5	CR-SM-037	page 5	CR-SM-045 page 6
CR-SM-047	page 6	CR-SM-144	page 7	CR-LG-024 page 7




PROJECT	DATE
COMMENTS	

CORNER TAPELIGHT EXTRUSIONS

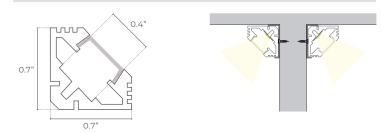
The Corner LED Tapelight Extrusions offer an aluminum housing with a variety of lensing options.

- · Variety of Sizes Available
- · Material: Aluminum Housing
- · Lens: Polycarbonate

EX: CR-SM-003-CL-BK-ST



DIMENSIONS



INCLUDED ACCESSORIES

End-Cap





Screw (2x)



1.2"

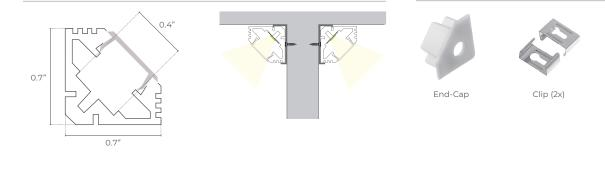
Screw (2x)

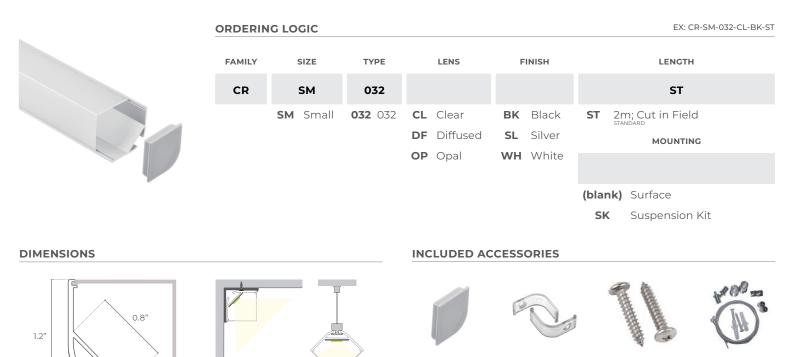
Screw (2x)

	ORDERING LOGIC EX: CR-SM-015-CL-BK									
	FAMILY	SIZE	TYPE	LENS	FINISH	LENGTH				
	CR	SM	015			ST				
		SM Small	015 015	CL Clear	BK Black	ST 2m; Cut in Field				
				DF Diffused	SL Silver					
				OP Opal	WH White					

INCLUDED ACCESSORIES

DIMENSIONS





End-Cap

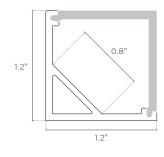
Suspended Parts WITH SUSPENSION KIT MOUNTING ONLY

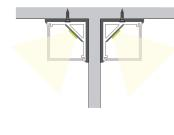
Clip (2x)



	ORDERIN		EX: CR-SM-034-CL-BK-ST				
	FAMILY	SIZE	TYPE	LENS	FINISH		LENGTH
	CR	SM	034				ST
		SM Small	034 034	CL Clear	BK Black	ST	2m; Cut in Field
				DF Diffused	SL Silver		
				OP Opal	WH White		

DIMENSIONS





INCLUDED ACCESSORIES

End-Cap



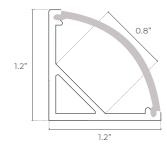


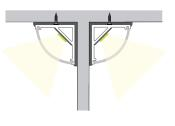
Clip (2x)

Screw (2x)

ORDERING LOGIC EX: CR-SM-03								
FAMILY	SIZE	TYPE	LENS	FINISH	LENGTH			
CR	SM	035			ST			
	SM Small	035 035	CL Clear	BK Black	ST 2m; Cut in Field			
			DF Diffused	SL Silver				
			OP Opal	WH White				

DIMENSIONS





INCLUDED ACCESSORIES

End-Cap (2x)



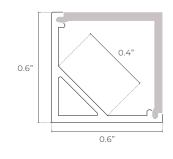


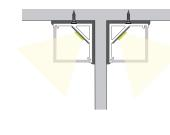
Screw (2x)



ORDERIN		EX: CR-SM-036-CL-BK-ST				
FAMILY	SIZE	TYPE	LENS	FINISH	LENGT	н
CR	SM	036			ST	
	SM Small	036 036	CL Clear	BK Black	ST 2m; Cut in Fie	ld
			DF Diffused	SL Silver		
			OP Opal	WH White		

DIMENSIONS





INCLUDED ACCESSORIES

End-Cap



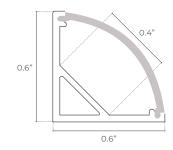


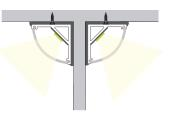
Clip (2x)

Screw (2x)

	ORDERIN	EX: CR-SM-037-CL-BK-ST					
	FAMILY	SIZE	TYPE	LENS	FINISH		LENGTH
	CR	SM	037				ST
		SM Small	037 037	CL Clear	BK Black	ST	2m; Cut in Field
				DF Diffused	SL Silver		
				OP Opal	WH White		

DIMENSIONS





INCLUDED ACCESSORIES

End-Cap



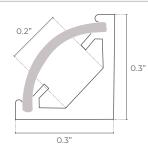


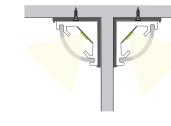
Screw (2x)



	ORDERIN						EX: CR-SM-045-CL-BK-ST
	FAMILY	SIZE	TYPE	LENS	FINISH		LENGTH
	CR	SM	045				ST
		SM Small	045 045	CL Clear	BK Black	ST	2m; Cut in Field
				DF Diffused	SL Silver		
No.				OP Opal	WH White		
~							

DIMENSIONS





INCLUDED ACCESSORIES

End-Cap (2x)



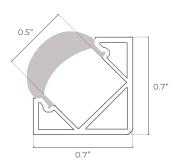


Clip (2x)

Screw (2x)

EX: CR-SM-047-DF-BK-ST **ORDERING LOGIC** TYPE LENS FINISH LENGTH FAMILY SIZE CR SM 047 DF ST SM Small **047** 047 **DF** Diffused **ST** 2m; Cut in Field BK Black SL Silver WH White

DIMENSIONS





INCLUDED ACCESSORIES

End-Cap





Screw (2x)

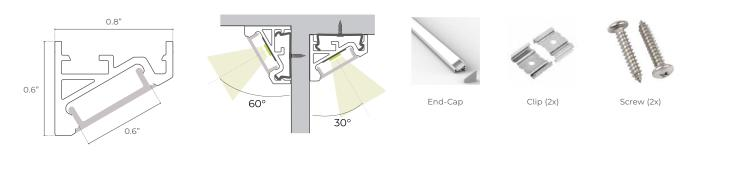


CORNER TAPELIGHT EXTRUSIONS

ORDERIN								EX: CR-SM-144-CL-BK-S
FAMILY	SIZE	TYPE		LENS	F	INISH		LENGTH
CR	SM	144						ST
	SM Small	144 144	CL (Clear	вк	Black	ST	2m; Cut in Field
			DF	Diffused	SL	Silver		
			OP (Opal	WH	White		
*MOQ 500								

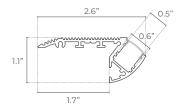
INCLUDED ACCESSORIES

DIMENSIONS



	ORDERIN					EX: CR-LG-024-CL-BK-ST
	FAMILY	SIZE	TYPE	LENS	FINISH	LENGTH
	CR	LG	024			ST
		LG Large	024 024	CL Clear	BK Black	ST 2m; Cut in Field
a a a				DF Diffused	SL Silver	
				OP Opal	WH White	

DIMENSIONS





INCLUDED ACCESSORIES



End-Cap (2x)

Screw (2x)



INSTALLATION MOUNTING Surface Mount Image: Supervision of the second of the second

PRODUCT STYLING

